

PREPARATION SHEET FOR YOUR IV THERAPY

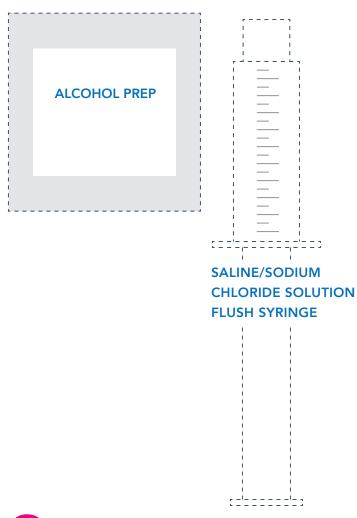
- 1 CLEAN HANDS WITH CLEANSING SOLUTION
- . Rub your hands vigorously until they are dry.
- . Clean your hands each time you work with your IV.
- **2** CHECK THE MEDICATION LABEL

Verify each label has your name and dose. Make sure it is not expired. Call your HealthQuest Pharmacist at 832.612.3500 and do not use the medication if the label is incorrect.

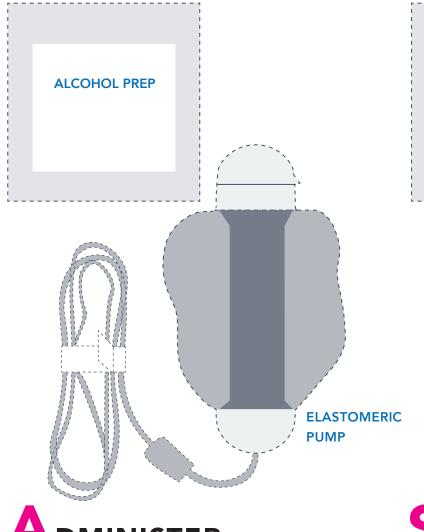
3 LAY OUT YOUR MATERIALS

Use the space below to organize your equipment before you start.

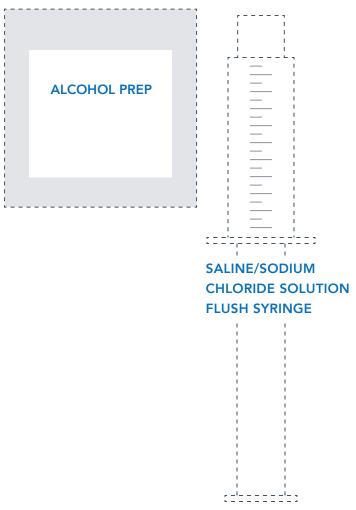
STEP 1: Saline flush line to clear IV-line



STEP 2: Administer medication by attaching tubing to IV-line & unclamp



STEP 3: Saline flush line to clear IV-line



STEP 4: Heparin flush IV-line to prevent clotting

ALCOHOL PREP	
	HEPARIN FLUSH SYRINGE ' '
	; ; ; ; ; ; ; ; ; ; ; ; ; ; ; ; ; ; ;

SALINE

ADMINISTER
MEDICATION BALL

SALINE

П	EPARI	N

	NOTES:
MEDICATION:	
SCHEDULE:	